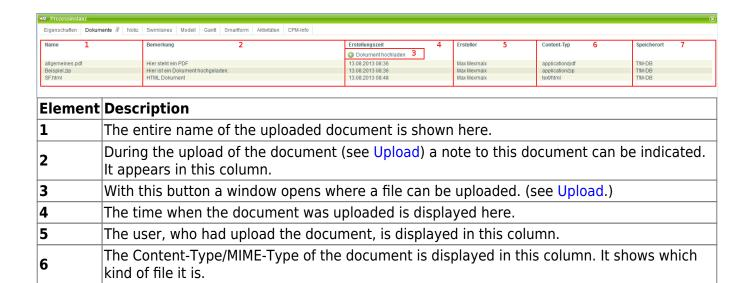
2025/04/13 14:58 1/3 Upload documents

Fix Me! This page is not fully translated, yet. Please help completing the translation. (remove this paragraph once the translation is finished)

Upload documents

It is possible to attach documents, with e.g. process-relevant information, to a process instance. These documents can be uploaded and then downloaded and viewed by those who are involved in the process. All types of documents can be uploaded, e.g. PDF, Word-documents, pictures, text files. The documents can be deleted as well.

The window where the documents are managed can be reached via the context menu and the appropriate menu item.



The memory location of the document is displayed in this column. It either can be the T!M

Context menu

7

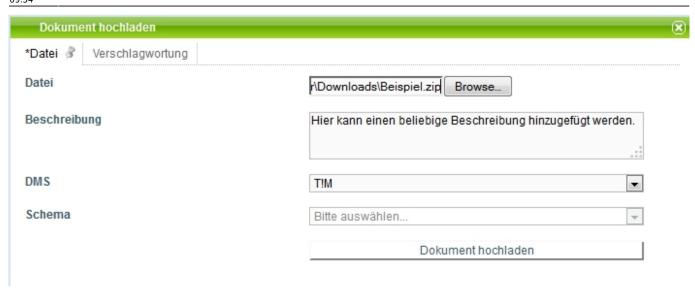
Different actions can be perforemd via the context menu of a document:

database or an own one with own DMS.

Dokument öffnen
Dokument löschen
 Eigenschaften

Menu item	Description
Open document	The document can be downloaded or opened directly with this menu item.
Delete document	With this menu item the document can be deleted from the instance.
Dranartias	Detailed properties of the document can be viewed here and the description can be also changed afterwards. See Properties.

Upload



It is possible to attach new documents to the process instance with this window.

Array	Description
File	Here you can select a file from your own computer by using the file selection dialog.
Description	In this array you can put in any description, which is assigned to the document.
DMS	= D ocument m anagement- S ystem. Either the T!M system and its database can be selected here or an own external DMS can be used.
Schema	Only necessary when an external DMS is used. The schema must be chosen then, in which the document shall be stored.

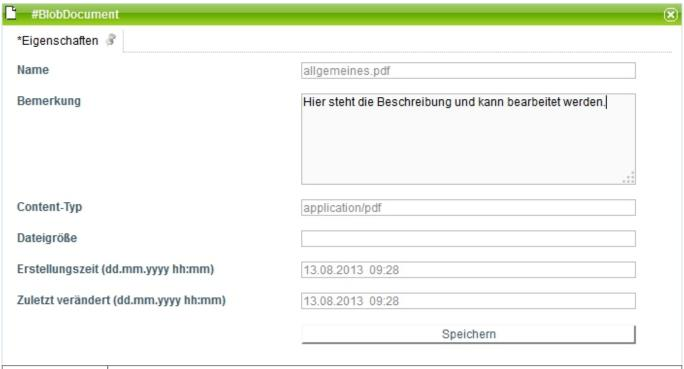
Indexing

The indexing is only relevant when an external DMS is used. Key words can be given to a document, which are stored in the database and facilitate the search of a specific document.

Properties

https://wiki.tim-solutions.de/ Printed on 2025/04/13 14:58

2025/04/13 14:58 3/3 Upload documents



Array	Description
Name	The file name of the uploaded file is displayed here. It can not be changed afterwards.
Note	The note which was indicated during the upload is displayed here. It can be changed afterwards at any time.
Content-Type	The Content-Type/MIME-Type of the document is displayed here. It shows the type of the file.
File size	The size of the uploaded file is displayed here.
Creation time	The time of the file upload to the system is displayed here.
Last modified	The time of the last change of the file, e.g. the note, is displayed here.
Save	The change of the notes can be saved with this button. This save process is changing the "last modified" array.

From:

https://wiki.tim-solutions.de/ - TIM Wiki / NEW TIM 6 Documentation

Permanent link:

https://wiki.tim-solutions.de/doku.php?id=en:software:tim:instance_context_documents&rev=1402754543



